
**GE Healthcare** 

## Venue The vision of point-of-care ultrasound



# No one thought TVs would be in every room either.

Say hello to Venue,<sup>™</sup> a simple yet sophisticated technology that puts the power of ultrasound in the hands of clinicians at the point of care. We listened to your needs. We built it to empower you. Imagine the possibilities.

10

100

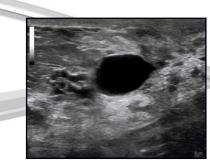
0000000

10.00



# It's a different way to view ultrasound.

You wouldn't expect this image quality in a system this compact. Combine fast, high-resolution imaging with a large image-to-screen proportion and you have the tools to make rapid diagnoses, accurately guide needles and view anatomy with exceptional resolution. It's another tool to help improve patient outcomes.



Interventional



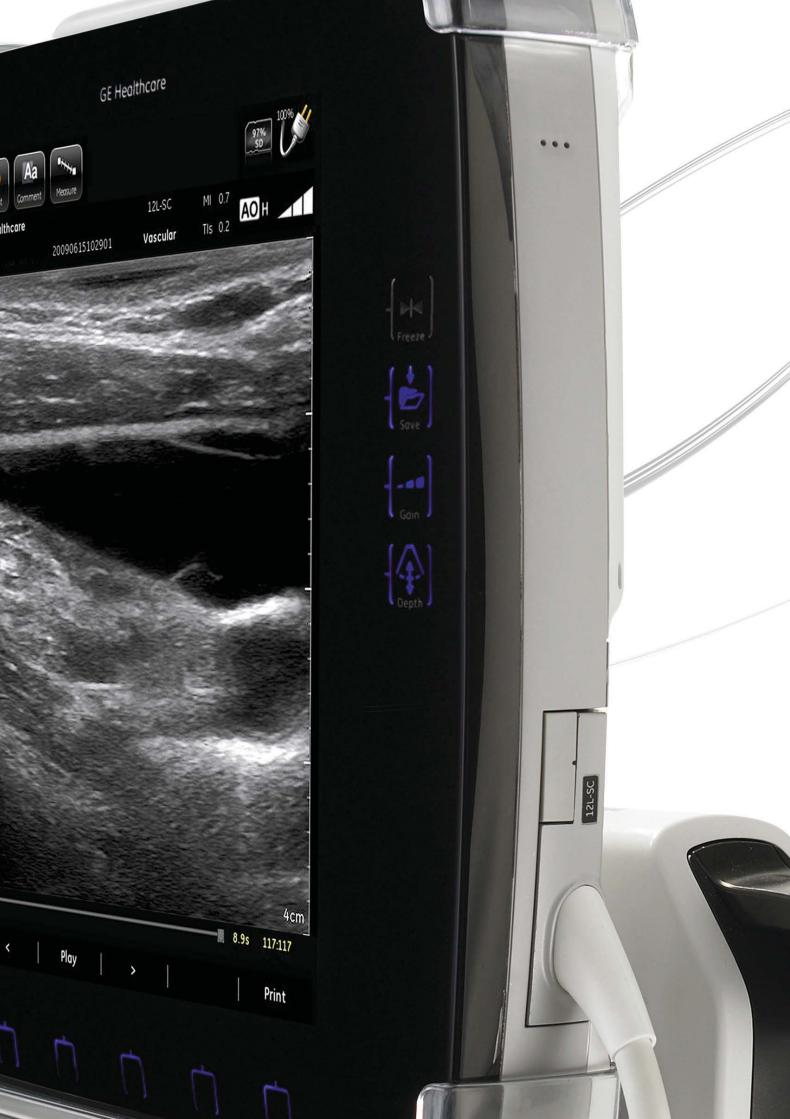
GEH

Venue 40

Point of Care



Anesthesia



#### It's technologically designed to be easy to use.

The GE Venue 40 has intuitive, pre-configured application settings and an easy-to-use touch interface. There are no buttons, no keyboard, no knobs to complicate the process or slow you down. Just gel and go.

#### It goes where you need to go.

The Venue 40 is sleek and can be wheeled into tight spaces like the bedside or trauma bay. With a quick boot up time, it can be ready to scan in the time it takes to put your gloves on. And a universal docking system makes it possible to mount it in a cart or a table dock without the need for tools, making it easy to take from room to room or location to location. Simply pop and go.





#### A smooth, single-surface screen. Germs will have to find a new place to hide.

You wanted an easy-to-clean ultrasound. You got it. Venue features a single-surface screen without seams, buttons, keyboard or a monitor frame that could potentially trap contaminants. A probe connection, flush with the system, further reduces the places germs can hide. Plus, its transparent, durable cover withstands medical disinfectants and everyday wear and tear, making it easier to clean. Just clean and go.

#### Save. Transfer. Recall. Print. It's that easy.

Simply plug and play. The Venue 40 offers recording, archiving, recall, file transfer and printing capabilities. Its flexible archiving means you'll never have to leave your images in the machine. You can connect and transfer directly to a computer (PC or Mac) or save to SD Card or USB flash drive. Quickly save and transfer your images as JPEG or MP4 files. Or, use the DVI port to display them live on an external monitor.









DVI port

Printer ready



# Built with many options, so you can build it to be your own.

The Venue 40 gives one overriding benefit that every medical professional can benefit from – confidence. That comes from clearly seeing a vessel or anatomical structures in real time. And with multiple software applications, you choose how to meet your specific needs. Confidently.

#### Anesthesia

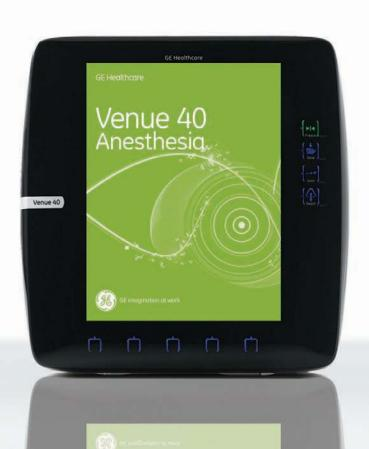
Increase precision and confidence with clear anatomy and needle visualization.

#### Interventional

Biopsy guidance, line placements and rapid diagnostics just got easier.


### Point of Care

For rapid diagnosis and cardiac assessment in the ICU, trauma bay or at the bedside.





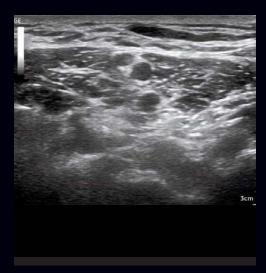




### Anesthesia



Axillary Nerve

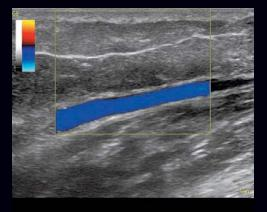


Interscalene Nerve



Median Nerve Surrounded by Anesthetic

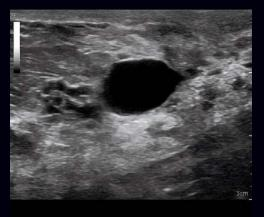
### Interventional



Varicose Vein



Thyroid Nodule

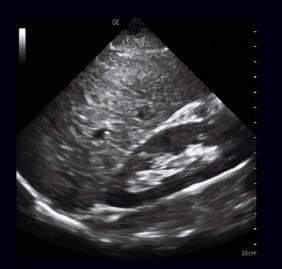


Breast Cyst

## Point of Care



Parasternal Long Axis Heart




Morison's Pouch




Jugular Vein






# Venue The vision of point-of-care ultrasound









© 2009 General Electric Company – All rights reserved.

General Electric Company reserves the right to make changes in specifications and features shown herein, or discontinue the product described at any time without notice or obligation. Contact your GE Representative for the most current information.

GE, GE Monogram, Venue and CrossXBeam are trademarks of General Electric Company.

GE Medical Systems Ultrasound & Primary Care Diagnostics, LLC, a General Electric company, doing business as GE Healthcare.

#### AMERICAS

GE Healthcare 9900 Innovation Drive Wauwatosa, WI 53226 U.S.A. T 1 888 202 5582

#### ASIA

GE Healthcare Clinical Systems ASIA 1105-1108 Maxdo Center 8 XingYi Road Shanghai 200336 T 86 21 5257 4640 F 86 21 5208 0582

#### UNITED KINGDOM

GE Medical Systems Ultrasound 2, Napier Road Bedford MK41 0JW T 44 1234 340881 F 44 1234 266261

#### Healthcare Re-imagined

GE is dedicated to helping you transform healthcare delivery by driving critical breakthroughs in biology and technology. Our expertise in medical imaging and information technologies, medical diagnostics, patient monitoring systems, drug discovery, and biopharmaceutical manufacturing technologies is enabling healthcare professionals around the world to discover new ways to predict, diagnose and treat disease earlier. We call this model of care "Early Health." The goal: to help clinicians detect disease earlier, access more information and intervene earlier with more targeted treatments, so they can help their patients live their lives to the fullest. Re-think, Re-discover, Re-invent, Re-imagine.

GE Ultraschall Deutschland GmbH Beethovenstr. 239, D-42655 Solingen T 49 212-28 02-0, F 49 212-28 02 28

www.venue.gehealthcare.com

